SAMPLE CONTENT

SMART NOTES

Continuity

The intuitive idea of continuity is manifested in this example of an unbroken road connecting two places. Std. XI

Mathematics and Statistics Commerce (Part - 1)



Target Publications® Pvt. Ltd.

SMART NOTES

MATHEMATICS & STATISTICS – COMMERCE (PART - I)

Std. XI

Salient Features

- Written as per the latest textbook
- Exhaustive coverage of entire syllabus
- Precise theory for every topic
- Covers answers to all exercises and miscellaneous exercises given in the textbook.
- All derivations and theorems covered
- Includes additional problems for practice
- Contains One mark questions in the form of MCQs, True or False and Fill in the blanks
- Illustrative examples for selective problems
- Recap of important formulae at the end of the book
- Activity Based Questions covered in every chapter
- Smart Check to enable easy rechecking of solutions

Printed at: India Printing Works, Mumbai

© Target Publications Pvt. Ltd.

No part of this book may be reproduced or transmitted in any form or by any means, C.D. ROM/Audio Video Cassettes or electronic, mechanical including photocopying; recording or by any information storage and retrieval system without permission in writing from the Publisher.

Balbharati Registration No.: 2018MH0022 TEID: 3175 P.O. No. 8711

PREFACE

"The only way to learn Mathematics is to do Mathematics" - Paul Halmos

"Mathematics & Statistics – Commerce (Part – I): Std. XI" forms a part of 'Smart Notes' prepared as per the Latest Textbook. It is a complete and thorough guide critically analysed and extensively drafted to boost the students' confidence.

The book provides **answers to all textbook questions** included in exercises as well as miscellaneous exercises. Apart from these questions, we have provided **ample questions for additional practice** to students based on every exercise of the textbook. Only the final answer has been provided for such additional practice questions.

Precise theory has been provided at the required places for better understanding of concepts. Further, all **derivations and theorems have been covered** wherever required. A **recap of all important formulae** has been provided at the end of the book for quick revision. This book features **activity-based questions** and **one-mark questions** in each chapter. **'Smart Check'** has been incorporated to assist students in comprehending the process of verifying the accuracy of their answers.

The journey to create a complete book is strewn with triumphs, failures and near misses. If you think we've nearly missed something or want to applaud us for our triumphs, we'd love to hear from you. Please write to us on: mail@targetpublications.org

A book affects eternity; one can never tell where its influence stops.

Best of luck to all the aspirants!

Publisher

Edition: Third

Disclaimer

This reference book is transformative work based on textbook Mathematics & Statistics - Commerce (Part – I); Reprint: 2022 published by the Maharashtra State Bureau of Textbook Production and Curriculum Research, Pune. We the publishers are making this reference book which constitutes as fair use of textual contents which are transformed by adding and elaborating, with a view to simplify the same to enable the students to understand, memorize and reproduce the same in examinations.

This work is purely inspired upon the course work as prescribed by the Maharashtra State Bureau of Textbook Production and Curriculum Research, Pune. Every care has been taken in the publication of this reference book by the Authors while creating the contents. The Authors and the Publishers shall not be responsible for any loss or damages caused to any person on account of errors or omissions which might have crept in or disagreement of any third party on the point of view expressed in the reference book.

© reserved with the Publisher for all the contents created by our Authors.

No copyright is claimed in the textual contents which are presented as part of fair dealing with a view to provide best supplementary study material for the benefit of students.

KEY FEATURES

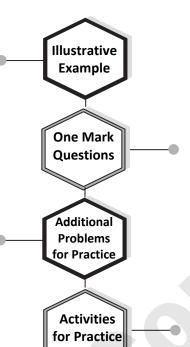
Illustrative Example provides a detailed approach towards solving a problem.

In this section, we have provided additional problems which will help students to test their understanding

of the chapter.

Important Formulae given at the end of the book includes all the key formulae in the chapter.

It offers students a handy tool to solve problems and ace the last minute revision.



Important

formulae

In this section we have provided multiple choice questions, True or False and Fill in the blanks for practice which will help students test their concept clarity.

In this section we have provided multiple activities for practice which will help students understand the concepts.

INDEX

Sr. No.	Titles	Page No.
1	Sets and Relations	1
2	Functions	23
3	Complex Numbers	40
4	Sequences and Series	63
5	Locus and Straight Line	94
6	Determinants	122
7	Limits	147
8	Continuity	169
9	Differentiation	181
	Important Formulae	201

Note: Solved examples from textbook are indicated by "+".

Smart check is indicated by symbol.

Functions

Syllabus

- Function, Domain, Co-domain, Range.
- Representation of a function.
- Types of functions One-one, Onto.
- Evaluation of a function.
- Some fundamental functions and their graphs.
- Some special functions.



Let's Study

Function

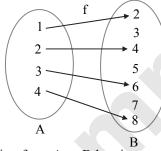
Definition:

A function from set A to the set B is a relation which assigns every element of a set A, a unique element of set B and is denoted by $f:A \rightarrow B$. If f is a function from A to B and $(x, y) \in f$, then we write it as y = f(x)

y is called the image of x under f. y is the value of the function at x.

Example:

Let $A = \{1, 2, 3, 4\}, B = \{2, 3, 4, 5, 6, 7, 8\}$



Let a relation from A to B be given as "twice of" then we observe that every element x of set A is related to one and only one element of set B. Hence this relation is a function from set A to set B. In this case f(1) = 2, f(2) = 4, f(3) = 6, f(4) = 8 are the values of function f(x) = 2x at x = 1, 2, 3, 4 respectively.

Range of function:

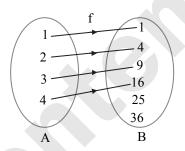
If f is a function from set A to set B, then the set of all values of the function f is called the range of the function f.

Thus the range set of the function f: A \rightarrow B is $\{f(x) / x \in A\}$

Note that the range set is a subset of co-domain. This subset may be proper or improper.

Let $f: A \rightarrow B$ be a function where

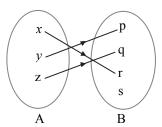
 $A = \{1, 2, 3, 4\}, B = \{1, 4, 9, 16, 25, 36\}.$ Then, A, B are domain and co-domain respectively and set $\{1, 4, 9, 16\}$ is the range of the function f.



Representation of functions

i. Arrow diagram:

In this diagram, we use arrows. Arrow starts from an element of domain and point out it's image under f.



ii. Ordered pair:

Let A, B be two sets and $A \times B$ be the cartesian product. Then a subset f of $A \times B$ is a function if for every $a \in A$, there is b in B such that $(a,b) \in f$.

Example: If $A = \{a, b, c, d\}$, $B = \{1, 2, 3, 4, 5\}$, then $f = \{(a, 1), (b, 2), (c, 3), (d, 4)\}$ is a function.

iii. Tabular form:

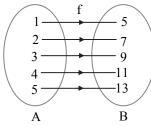
If the sets A and B are finite, then a function $f: A \rightarrow B$ can be exhibited with the help of a table of corresponding elements.

A function $f = \{(1, 7), (2, 9), (3, 11), (4, 13)\}$ can be represented in tabular form as follows:

x	1	2	3	4
f(x)	7	9	11	13

iv. By Formula:

Let $A = \{1, 2, 3, 4, 5\}$, $B = \{5, 7, 9, 11, 13\}$ and f: $A \rightarrow B$ be a function represented by arrow diagram.



In this case we observe that, if we take an element x of the set A, then the element of the set B related to x is obtained by adding 3 to twice of x. Applying this rule we get in general f(x) = 2x + 3, for all $x \in A$.

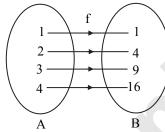
This is the formula which exhibits the function f. If we denote the value of f at x by y, then we get y = 2x + 3, for all $x \in A$.

Types of functions

1. One-one function:

Let f: A \rightarrow B be a function such that $f(x_1) = f(x_2), x_1, x_2 \in A$

Function f is one-one if $x_1 = x_2$.

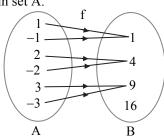


In this case, f: $A \rightarrow B$ is a one-one function.

2. Many-one function:

Let f: A \rightarrow B be a function such that $f(x_1) = f(x_2), x_1, x_2 \in A$. Function f is many one if $x_1 \neq x_2$. If function f: A \rightarrow B is many one then two or more elements in a set A have the same image in set B.

The function f: $A \rightarrow B$ represented by the following arrow diagram is such that the co-domain B contains 1, 4 and 9 each of which is the image of two distinct elements of the domain set A.



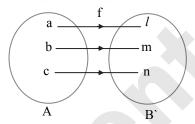
Clearly f: $A \rightarrow B$ is many-one function.

3. Onto function:

If the function $f: A \to B$ is such that every element in B is the image of some element in A, then f is said to be an onto function.

In case of onto function, the range of function f is same as its co-domain B.

Consider the function $f: A \rightarrow B$ represented by the following arrow diagram:



In this case, range is equal to co-domain = {l, m, n}

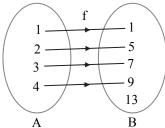
Hence f: $A \rightarrow B$ is an onto function.

4. Into function:

If a function $f: A \to B$ is not onto, then f is an into function. For an into function f, there exists at least one element in B which is not the image of any element in A.

In case of into function the range of function f is a proper subset of its co-domain.

Let the function $f: A \to B$ be represented by the following arrow diagram.



Range of function $f = \{1, 5, 7, 9\}$, which is a proper subset of co-domain $\{1, 5, 7, 9, 13\}$

Hence, $f: A \rightarrow B$ is an into function.

Graph of a function

The Pictorial representation of a function can be done by a graph.

Let f: A \rightarrow B be a function, given by y = f(x), $x \in A$, $y \in B$

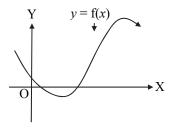
The varying quantity x is called the independent variable and y is known as the dependent variable.

To draw a graph we need two axes.

A horizontal axis is kept for the independent variable and a vertical axis is kept for the dependent variable.



Example:



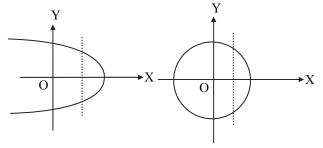
Every graph need not represent a function. To identify if the graph represents a function we perform the following test

Vertical line test:

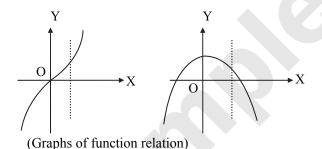
We can test a graph of a relation for it to be a function.

A vertical line would cut the graph of a relation, that is not a function, at least at two points.

A vertical line would cut the graph of a relation, that is a function, at atmost one point.



(Graphs of non-function relation)

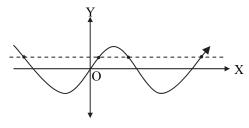


With the help of graph of a given function we may

check if given function is one-one function (injective), by performing following test.

Horizontal line test:

Draw the graph of y = f(x) and if a horizontal line meets the graph of y = f(x) at more than one point, the function f is one-one function.



(Graph of an injective function)

Evaluation of function at a given value of x can be done by replacing x by the given value.

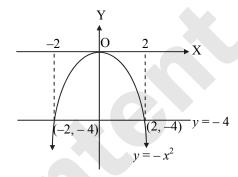
Evaluation of x when f(x) is given, can be done with the help of graph of y = f(x) too.

Let
$$f(x) = b$$

Draw y = f(x) and line y = b.

The abscissa of a point of intersection is a solution.

Example: $f(x) = -x^2$ and find the value of x such that f(x) = -4.



The line y = -4 intersects $y = -x^2$ at (2, -4) and (-2, -4).

 \therefore The required values of x = -2, 2.

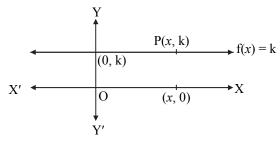
Value of a function:

f(a) is called the value of a function f(x) at x = a.

Some fundamental functions and their graphs

1. Constant function:

A function f defined by f(x) = k, for all $x \in R$, where k is a constant, is called a constant function. The graph of a constant function is a line parallel to the X-axis, intersecting Y-axis at (0, k).



For example, function f defined as f(x) = 5, is a constant function.

2. Identity function:

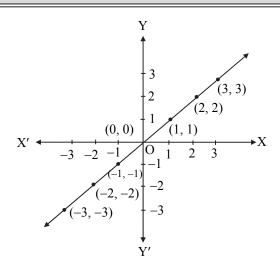
The function f defined as f(x) = x, where $x \in R$ is called an identity function. The graph of the identity function is the line y = x.

x	-3	-2	-1	0	1	2	3
f(x)	-3	-2	-1	0	1	2	3

Std. XI Commerce:

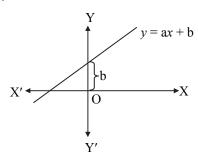
Mathematics & Statistics Part - I





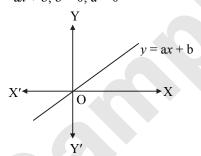
3. Linear function:

i.
$$y = ax + b, a, b > 0$$



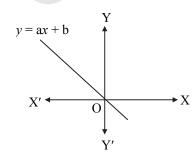
Domain = R, Range = R

ii.
$$y = ax + b, b = 0, a > 0$$



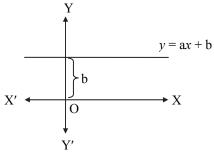
Domain = R, Range = R

iii.
$$y = ax + b, a < 0, b = 0$$



Domain = R, Range = R

iv.
$$y = ax + b, a = 0, b > 0$$



This graph represents a constant function. Domain = R, Range = $\{b\}$

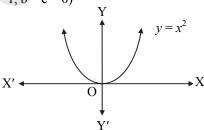
4. Quadratic function:

$$y = ax^{2} + bx + c, a \neq 0$$

= $a\left(x + \frac{b}{2a}\right)^{2} + c - \frac{b^{2}}{4a}$...(i)

$$\therefore y + \frac{b^2 - 4ac}{4a} = a \left(x + \frac{b}{2a} \right)^2$$
Let $X = x + \frac{b}{2a}$, $Y = y + \frac{b^2 - 4ac}{4a}$

Then we have $Y = aX^2$. Before drawing graph of $Y = aX^2$, let us first draw the graph of $y = x^2$. (a = 1, b = c = 0)



O (the origin) is the vertex.

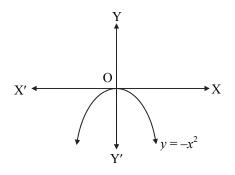
In case of (i), Vertex = (X = 0, Y = 0)

$$= \left(-\frac{b}{2a}, -\frac{b^2 - 4ac}{4a}\right)$$

The graph of $Y = aX^2$ is similar (in shape) to $y = x^2$, with vertex at (X = 0, Y = 0) and elongated vertically as Y = ay.

Graph of $y = -x^2$:

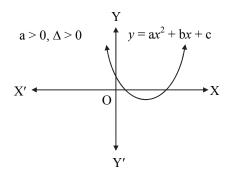
If
$$a = -1$$
, $b = c = 0$, $y = -x^2$



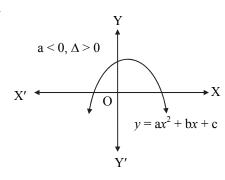
Let discriminant be $\Delta = b^2 - 4ac$. Then



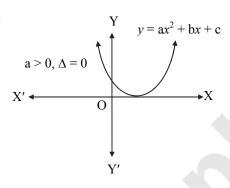
i.



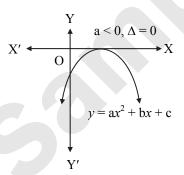
ii.



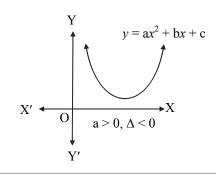
iii.



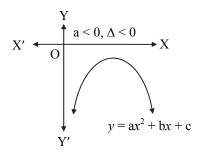
iv.



v.



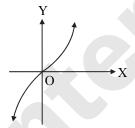
vi.



5. Cubic function:

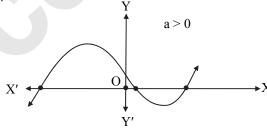
$$y = ax^3 + bx^2 + cx + d$$

If $a = 1$, $b = c = d = 0$, then

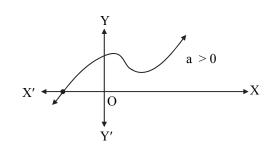


Domain = R, Range = R $y = ax^3 + bx^2 + cx + d$,

i.



ii.



Domain = R, Range = R

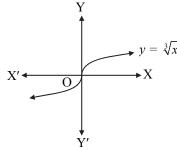
6. Square root function:

Domain = $[0, \infty)$, Range = $[0, \infty)$

Mathematics & Statistics Part - I

7. Cube root function:

$$y = x^{\frac{1}{3}} = \mathbf{f}(x)$$



Domain = R, Range = R

8. Polynomial function:

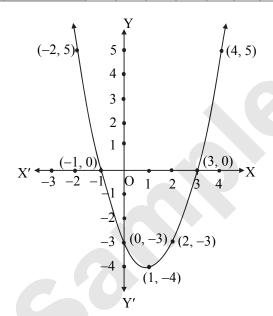
A function of the form

 $f(x) = a_0 + a_1x + a_2x^2 + ... + a_nx^n$, where n is a non-negative integer and $a_0, a_1, a_2, ..., a_n \in R$ is called a polynomial function.

Example:

$$f(x) = x^2 - 2x - 3 \text{ for } x \in \mathbb{R}$$

x	-2	-1	0	1	2	3	4
$f(x) = x^2 - 2x - 3$	5	0	-3	-4	-3	0	5



9. Rational function:

$$y = f(x) = \frac{1}{x}$$

$$X' \longleftarrow X'$$

$$Y$$

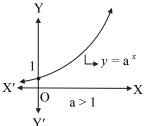
$$Y'$$

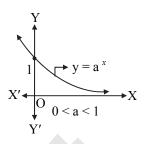
Domain = $R - \{0\}$, Range = $R - \{0\}$

10. Exponential function:

$$y = a^x = f(x), a > 0$$

i.





We observe from the graphs

- When a < 1, a^x decreases as x increases.
- When a > 1, a^x increases as x increases.
- $a^x > 0$ for all x.
- For a < 1 and x < 0, $a^x > 1$
- For a > 1 and x < 0, $a^x < 1$
- For a < 1 and x > 0, $a^x < 1$
- For a > 1 and x > 0, $a^x > 1$
- ii. The following statements are true for any positive a and real x and y

$$\bullet \qquad \mathbf{a}^x \, \mathbf{a}^y = \mathbf{a}^{x+y}$$

$$\frac{a^x}{a^y} = a^{x-y}$$

$$\bullet \qquad a^{-x} = \frac{1}{a^x}$$

$$\bullet \qquad (\mathbf{a}^{x})^{y} = \mathbf{a}^{xy}$$

•
$$a^0 = 1$$

Illustration:

Solve
$$9^x + 6^x = 2(4^x)$$

Solution:

$$9^x + 6^x = 2(4^x)$$

$$\therefore (3^2)^x + 3^x 2^x = 2(2^2)^x$$

$$\therefore (3^x)^2 + 3^x 2^x = 2(2^x)^2$$

Let
$$3^x = a$$
 and $2^x = b$ (a, $b > 0$), then $a^2 + ab - 2b^2 = 0$

$$(a + 2b) (a - b) = 0$$

$$(a+2b)(a-b)=0$$

$$> 0$$
 as a, b > 0

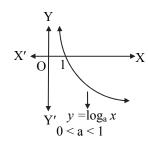
$$3^x = 2^x$$

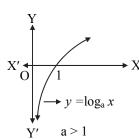
$$\therefore x = 0$$

11. Logarithmic Function:

 $y = \log_a x$ if and only if $x = a^y$ where a > 0, x > 0 and $a \ne 1$.

'a' is called the base of logarithm.







We observe from the graphs

- When a < 1, $\log_a x$ decreases as x increases.
- When a > 1, $\log_a x$ increases as x increases.
- $\log_a x$ is defined only for positive values of x.
- For a < 1 and $0 < x < 1, \log_a x > 0$
- For a > 1 and $0 < x < 1, \log_a x < 0$
- For a < 1 and x > 1, $\log_a x < 0$
- For a >1 and x > 1, $\log_a x > 0$

Properties

- $\log_a(mn) = \log_a m + \log_a n$
- $\bullet \qquad \log_a \frac{m}{n} = \log_a m \log_a n$
- $\log_a(m^n) = n \log_a m$
- $\log_n m = \frac{\log m}{\log n}$ (Change of base property)

(On R.H.S., any base, but same, can be chosen)

- $a^{\log_a x} = x$

Illustration:

Solve $\log(x^2 - 6x + 7) = \log(x - 3)$

Solution:

Observe that base of log has not been mentioned explicitly. In such cases

we can take any base c > 0, $c \ne 1$.

To get feasible region, in which the equation is solvable,

$$x^2 - 6x + 7 > 0$$
 and $x - 3 > 0$

- $(x-3)^2 > 2 \text{ and } x > 3$
- $\therefore \quad \left(x < 3 \sqrt{2} \text{ or } x > 3 + \sqrt{2}\right) \text{ and } x > 3$
- \therefore Feasible region = $(3 + \sqrt{2}, \infty)$

Any value of $x < 3 + \sqrt{2}$ cannot be a solution.

$$\log(x^2 - 6x + 7) = \log(x - 3)$$

- $\therefore x^2 6x + 7 = x 3$
- $x^2 7x + 10 = 0$
- (x-5)(x-2)=0
- \therefore x = 5, 2

x = 2 is rejected as it does not belong to the feasible region, as $2 < 3 + \sqrt{2}$

 \therefore x = 5 is the solution.

Algebra (operations) of functions

Let $X \subset R$, then various operations on functions are defined as follows:

i. Sum of functions:

Let f: X \rightarrow R and g: X \rightarrow R be the two functions, then f + g: X \rightarrow R is defined by (f+g)(x) = f(x) + g(x) for all $x \in X$.

ii. Difference of functions:

Let $f: X \to R$ and $g: X \to R$ be the two functions, then $f - g: X \to R$ is defined by (f - g)(x) = f(x) - g(x) for all $x \in X$.

iii. Product of functions:

Let $f: X \to R$ and $g: X \to R$ be the two functions, then $f.g: X \to R$ is defined by (f.g)(x) = f(x).g(x) for all $x \in X$.

iv. Quotient of functions:

Let $f: X \to R$ and $g: X \to R$ be the two functions.

Let
$$X_0 = \{x \in X / g(x) = 0\}.$$

Then $\frac{f}{g}:X-X_0\to R$ is defined by

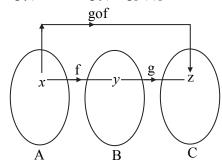
$$\left(\frac{\mathrm{f}}{\mathrm{g}}\right)(x) = \frac{\mathrm{f}(x)}{\mathrm{g}(x)}$$
, for all $x \in \mathrm{X} - \mathrm{X}_0$

v. Scalar multiplication of a function:

Let $f: X \to R$ be a function and k be a scalar, then $(kf): X \to R$ is defined by (kf)(x) = kf(x) for all $x \in X$

Composite function

If f: A \rightarrow B and g: B \rightarrow C are two functions, then the composite function of f and g is the function gof: A \rightarrow C given by (gof)(x) = g[f(x)], for all $x \in$ A Let z = g(y) then $z = g(y) = g[f(x)] \in$ C



This shows that every element x of the set A is related to one and only one element z = g[f(x)] of C. This gives rise to a function from the set A to the set C. This function is called the composite of f and g.

Note that (fog) $(x) \neq (gof)(x)$

Inverse Functions

If a function f: A \rightarrow B is one-one and onto function defined by y = f(x), then the function g: B \rightarrow A defined by g(y) = x is called the inverse of f and is denoted by f^{-1} .

Thus $f^{-1}: B \to A$ is defined by $x = f^{-1}(y)$

We also write if y = f(x) then $x = f^{-1}(y)$

Note that if the function is not one-one or not onto, then its inverse does not exist.

F

Some special functions

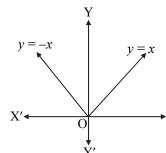
Signum Function:

It is denoted by sgn.

Domain = R, Range = $\{-1, 0, 1\}$

Absolute Value Function (Modulus function):

i.
$$y = f(x) = |x|$$



$$y = -xx < 0$$
 and
= $x, x \ge 0$
 $x = 0$ is the critical

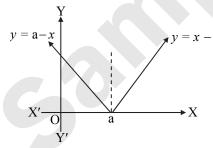
The critical point is a point near which a function changes its behaviour.

To get the graph, some points like (1, 1), (-1, 1), (2,2), (-2, 2), (0,0) etc. are to be plotted. x and -x are linear polynomials and **graphs of linear polynomials are lines.**

A drastic change can be seen around the critical point x = 0.

Domain = R, Range = $[0, \infty)$

ii.
$$y = |x - a|, a > 0$$



$$y = a - x,$$
 $x < a$
 $y = x - a,$ $x \ge a$
 $x = a$ is the critical point.

Domain = R, Range = $[0, \infty)$

Illustration:

How many solutions does the equation

$$|2^{x}-1|+|2^{x}+1|=2$$
 have?

Solution:

$$2^x > 0 \Rightarrow 2^x + 1 > 0$$

Given equation $|2^x - 1| + |2^x + 1| = 2$

$$|2^x - 1| + 2^x + 1 = 2$$

$$|2^x - 1| = 1 - 2^x$$

$$\therefore 2^x - 1 \le 0 \qquad \qquad \dots [|x| = -x \text{ if } x \le 0]$$

$$\therefore x \leq 0$$

i.e., Solution set = $(-\infty,0]$

:. There are infinitely many solutions.

Greatest Integer Function(Step function):

Greatest integer function extracts the greatest integer contained in a real number *x*.

It is denoted as [x].

Clearly $[x] \le x$

(Equality occurs only when x is an integer.)

Example:
$$[9.3] = 9, [-7.5] = -8$$

Properties:

• $x-1 < [x] \le x$

•
$$[x+n] = [x] + n$$
, n : an integer

 $[x+y] \ge [x] + [y]$

•
$$[x]+\left[x+\frac{1}{n}\right]+\left[x+\frac{2}{n}\right]+\dots+\left[x+\frac{n-1}{n}\right]=[nx]$$

For $n \in N$ and $x \in R$.

Graph of y = [x]

Greatest integer function is a piecewise defined function. Let us express [x] explicitly.

$$y = [x] = -3, -3 \le x < -2$$

$$= -2, -2 \le x < -1$$

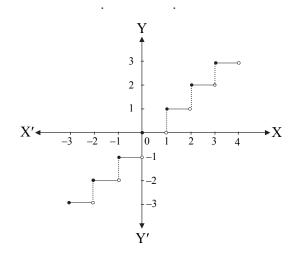
$$= -1, -1 \le x < 0$$

$$= 0, 0 \le x < 1$$

$$= 1, 1 \le x < 2$$

$$= 2, 2 \le x < 3$$

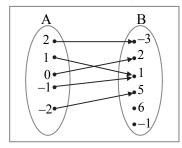
$$= 3, 3 \le x < 4$$



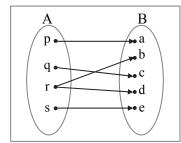


Exercise 2.1

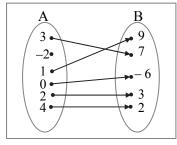
- 1. Check if the following relations are functions.
- i.



ii.



iii.



Solution:

- i. Yes
 - Reason

Every element of set A has been assigned a unique element in set B.

- ii. No.
 - Reason:

An element of set A has been assigned more than one element from set B.

- iii. No.
 - Reason:

Not every element of set A has been assigned an image from set B.

- 2. Which sets of ordered pairs represent functions from $A = \{1, 2, 3, 4\}$ to $B = \{-1, 0, 1, 2, 3\}$? Justify.
- i. $\{(1,0),(3,3),(2,-1),(4,1),(2,2)\}$
- ii. $\{(1, 2), (2, -1), (3, 1), (4, 3)\}$
- iii. $\{(1,3),(4,1),(2,2)\}$
- iv. $\{(1, 1), (2, 1), (3, 1), (4, 1)\}$

Solution:

- i. {(1, 0), (3, 3), (2, -1), (4, 1), (2, 2)} does not represent a function.
 - Reason:

(2, -1) and (2, 2) show that element $2 \in A$ has been assigned two images -1 and 2 from set B.

ii. $\{(1, 2), (2, -1), (3, 1), (4, 3)\}$ represents a function.

Reason:

Every element of set A has a unique image in set B.

iii. $\{(1, 3), (4, 1), (2, 2)\}$ does not represent a function.

Reason:

 $3 \in A$ does not have an image in set B.

iv. $\{(1, 1), (2, 1), (3, 1), (4, 1)\}$ represents a function

Reason:

Every element of set A has been assigned a unique image in set B.

- 3. If $f(m) = m^2 3m + 1$, find
- i. f (0)

- ii. f(-3)
- iii. $f\left(\frac{1}{2}\right)$
- iv. f(x+1)
- v. f(-x)

Solution:

$$f(m) = m^2 - 3m + 1$$

i.
$$f(0) = 0^2 - 3(0) + 1 = 1$$

ii.
$$f(-3) = (-3)^2 - 3(-3) + 1$$

= 9 + 9 + 1 = 19

iii.
$$f\left(\frac{1}{2}\right) = \left(\frac{1}{2}\right)^2 - 3\left(\frac{1}{2}\right) + 1 = \frac{1}{4} - \frac{3}{2} + 1$$
$$= \frac{1 - 6 + 4}{4} = -\frac{1}{4}$$

iv.
$$f(x+1) = (x+1)^2 - 3(x+1) + 1$$

= $x^2 + 2x + 1 - 3x - 3 + 1$
= $x^2 - x - 1$

- v. $f(-x) = (-x)^2 3(-x) + 1$ = $x^2 + 3x + 1$
- \checkmark 4. Find x, if g (x) = 0 where
- $\mathbf{i.} \qquad \mathbf{g}(x) = \frac{5x 6}{7}$
- ii. $g(x) = \frac{18 2x^2}{7}$
- iii. $g(x) = 6x^2 + x 2$

Mathematics & Statistics Part - I



Solution:

i.
$$g(x) = \frac{5x - 6}{7}$$

$$g(x) = 0$$

$$\therefore \frac{5x-6}{7}=0$$

$$\therefore 5x - 6 = 0$$

$$\therefore x = \frac{6}{5}$$

Smart Check

If $g\left(\frac{6}{5}\right) = 0$, then our answer is correct.

$$g(x) = \frac{5x - 6}{7}$$

$$g\left(\frac{6}{5}\right) = \frac{5\left(\frac{6}{5}\right) - 6}{7}$$
$$= \frac{6 - 6}{7} = 0$$

Thus, our answer is correct.

ii.
$$g(x) = \frac{18 - 2x^2}{7}$$

$$g(x) = 0$$

$$\therefore \frac{18-2x^2}{7}=0$$

$$18 - 2x^2 = 0$$

$$\therefore x^2 = \frac{18}{2} = 9$$

$$\therefore$$
 $x = \pm 3$

iii.
$$g(x) = 6x^2 + x - 2$$

$$g(x) = 0$$

$$\therefore 6x^2 + x - 2 = 0$$

$$\therefore 6x^2 + 4x - 3x - 2 = 0$$

$$\therefore$$
 2x(3x + 2) - 1(3x + 2) = 0

$$\therefore$$
 $(2x-1)(3x+2)=0$

$$\therefore$$
 2x - 1 = 0 or 3x + 2 = 0

$$\therefore x = \frac{1}{2} \qquad \text{or} \qquad x = -\frac{2}{3}$$

√5. Find x, if f(x) = g(x) where $f(x) = x^4 + 2x^2$, $g(x) = 11x^2$.

Solution:

$$f(x) = x^4 + 2x^2$$
, $g(x) = 11x^2$

$$f(x) = g(x)$$

$$x^4 + 2x^2 = 11x^2$$

$$\therefore x^4 - 9x^2 = 0$$

$$x^2(x^2-9)=0$$

$$\therefore$$
 $x = 0 \text{ or } x^2 - 9 = 0$

$$\therefore x = 0 \text{ or } x^2 = 9$$

$$\therefore x = 0 \text{ or } x = \pm 3$$

6. If
$$f(x) = \begin{cases} x^2 + 3, & x \le 2 \\ 5x + 7, & x > 2 \end{cases}$$
, then find

i. f(3) ii. **f(2)**

f(0)iii.

Solution:

$$f(x) = x^2 + 3,$$

= $5x + 7$,

$$x \le 2$$

$$f(3) = 5(3) + 7 = 15 + 7 = 22$$

ii.
$$f(2) = 2^2 + 3 = 4 + 3 = 7$$

iii.
$$f(0) = 0^2 + 3 = 3$$

7. If
$$f(x) = \begin{cases} 4x - 2, & x \le -3 \\ 5, & -3 < x < 3 \\ x^2, & x \ge 3 \end{cases}$$
, then find

i. f(-4) f(-3)

f(1) iii.

f(5)

Solution:

$$f(x) = 4x - 2,$$

$$= 5$$

$$\begin{array}{l}
 x \le -3 \\
 -3 < x < 3
 \end{array}$$

$$f(-4) = 4(-4) - 2 = -16 - 2 = -18$$

ii.
$$f(-3) = 4(-3) - 2 = -12 - 2 = -14$$

iii.
$$f(1) = 5$$

iv.
$$f(5) = 5^2 = 25$$

8. If
$$f(x) = 3x + 5$$
, $g(x) = 6x - 1$, then find

i.
$$(f+g)(x)$$

ii.
$$(f-g)(2)$$

iii.
$$(f g) (3)$$

iv.
$$\left(\frac{f}{g}\right)(x)$$
 and its domain

Solution:

$$f(x) = 3x + 5$$
, $g(x) = 6x - 1$

i.
$$(f+g) x = f(x) + g(x)$$

$$= 3x + 5 + 6x - 1 = 9x + 4$$

ii.
$$(f-g)(2) = f(2) - g(2)$$

= $[3(2) + 5] - [6(2) - 1]$
= $6 + 5 - 12 + 1 = 0$

iii.
$$(f g) (3) = f (3) g (3)$$

= $[3 (3) + 5] [6 (3) - 1]$
= $(14) (17) = 238$

iv.
$$\left(\frac{f}{g}\right)x = \frac{f(x)}{g(x)} = \frac{3x+5}{6x-1}, x \neq \frac{1}{6}$$

Domain =
$$R - \left\{ \frac{1}{6} \right\}$$

9. If
$$f(x) = 2x^2 + 3$$
, $g(x) = 5x - 2$, then find



Solution:

i.
$$f(x) = 2x^2 + 3$$
, $g(x) = 5x - 2$
i. $(fog)(x) = f(g(x)) = f(5x - 2)$
 $= 2(5x - 2)^2 + 3$
 $= 2(25x^2 - 20x + 4) + 3$
 $= 50x^2 - 40x + 8 + 3$
 $= 50x^2 - 40x + 11$

ii.
$$(gof)(x) = g(f(x)) = g(2x^2 + 3)$$

= $5(2x^2 + 3) - 2$
= $10x^2 + 15 - 2$
= $10x^2 + 13$

iv.
$$(gog)(x) = g(g(x)) = g(5x-2)$$

= $5(5x-2)-2$
= $25x-10-2$
= $25x-12$



Miscellaneous Exercise – 2

- 1. Which of the following relations are functions? If it is a function determine its domain and range.
- i. {(2, 1), (4, 2), (6, 3), (8, 4), (10, 5) (12, 6), (14, 7)}
- ii. $\{(0,0), (1,1), (1,-1), (4,2), (4,-2), (9,3), (9,-3), (16,4), (16,-4)\}$
- iii. $\{(1, 1), (3, 1), (5, 2)\}$

Solution:

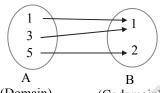
i. {(2, 1), (4, 2), (6, 3), (8, 4), (10, 5) (12, 6),

Every element of set A has been assigned a unique element in set B.

.. Given relation is a function. Domain = $\{2, 4, 6, 8, 10, 12, 14\}$, Range = $\{1, 2, 3, 4, 5, 6, 7\}$

- ii. $\{(0,0), (1,1), (1,-1), (4,2), (4,-2), (9,3), (9,-3), (16,4), (16,-4)\}$
- \therefore (1, 1), (1, -1) \in the relation
- Given relation is not a function.
 As the element 1 of domain has not been assigned a unique element of co-domain.

iii. $\{(1, 1), (3, 1), (5, 2)\}$



(Domain) (Codomain)

Every element of set A has been assigned a

unique element in set B.∴ Given relation is a function.

- Domain = $\{1, 3, 5\}$, Range = $\{1, 2\}$
- 2. A function f: R \rightarrow R defined by $f(x) = \frac{3x}{5} + 2$, $x \in R$. Show that f is one-one and onto. Hence, find f^{-1} .

Solution:

f: R
$$\rightarrow$$
 R defined by $f(x) = \frac{3x}{5} + 2$

First we have to prove that f is one-one function for that we have to prove if $f(x_1) = f(x_2)$ then $x_1 = x_2$

Here
$$f(x) = \frac{3x}{5} + 2$$

Let
$$f(x_1) = f(x_2)$$

$$\therefore \frac{3x_1}{5} + 2 = \frac{3x_2}{5} + 2$$

$$\therefore \frac{3x_1}{5} = \frac{3x_2}{5}$$

 $\therefore x_1 = x_2$

(14, 7)

:. f is a one-one function.

Now, we have to prove that f is an onto function.

Let $y \in R$ be such that

$$y = f(x)$$

$$3x$$

$$\therefore \qquad y = \frac{3x}{5} + 2$$

$$\therefore \qquad y - 2 = \frac{3x}{5}$$

$$\therefore x = \frac{5(y-2)}{3} \in \mathbb{R}$$

- .. for any $y \in \text{co-domain R}$, there exist an element $x = \frac{5(y-2)}{3} \in \text{domain R}$ such that f(x) = y
- :. f is an onto function.
- :. f is one-one onto function.

Std. XI Commerce:

Mathematics & Statistics Part - I



 \therefore f⁻¹ exists

$$\therefore f^{-1}(y) = \frac{5(y-2)}{3}$$

$$\therefore \qquad f^{-1}(x) = \frac{5(x-2)}{3}$$

3. A function f is defined as follows: f(x) = 4x + 5, for $-4 \le x < 0$. Find the values of f(-1), f(-2), f(0), if they exist.

Solution:

$$f(x) = 4x + 5, -4 \le x < 0$$

$$f(-1) = 4(-1) + 5 = -4 + 5 = 1$$

$$f(-2) = 4(-2) + 5 = -8 + 5 = -3$$

$$x = 0 \notin \text{domain of } f$$

- \therefore f(0) does not exist.
- 4. A function f is defined as follows: f(x) = 5 x for $0 \le x \le 4$. Find the value of x such that f(x) = 3.

Solution:

$$f(x) = 5 - x$$

$$f(x) = 3$$

$$\therefore 5 - x = 3$$

$$\therefore x = 5 - 3 = 2$$

5. If $f(x) = 3x^2 - 5x + 7$, find f(x - 1).

Solution:

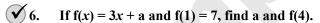
$$f(x) = 3x^{2} - 5x + 7$$

$$f(x-1) = 3(x-1)^{2} - 5(x-1) + 7$$

$$= 3(x^{2} - 2x + 1) - 5(x-1) + 7$$

$$= 3x^{2} - 6x + 3 - 5x + 5 + 7$$

$$= 3x^{2} - 11x + 15$$



Solution:

$$f(x) = 3x + a,$$

$$f(1) = 7$$

$$\therefore$$
 3(1) + a = 7

$$a = 7 - 3 = 4$$

$$f(x) = 3x + 4$$

$$f(4) = 3(4) + 4 = 12 + 4 = 16$$

7. If $f(x) = ax^2 + bx + 2$ and f(1) = 3, f(4) = 42, find a and b.

Solution:

$$f(x) = ax^2 + bx + 2$$

$$f(1) = 3$$

$$a(1)^2 + b(1) + 2 = 3$$

$$\therefore \quad a+b=1 \qquad \qquad \dots (i)$$

$$f(4) = 42$$

$$a(4)^2 + b(4) + 2 = 42$$

$$\therefore$$
 16a + 4b = 40

Dividing by 4, we get

$$4a + b = 10$$

...(ii)

$$a = 3, b = -2$$

8. If
$$f(x) = \frac{2x-1}{5x-2}, x \neq \frac{2}{5}$$
, verify whether

(fof)
$$(x) = x$$
.

Solution:

(fof)
$$(x) = f(f(x))$$

$$= f\left(\frac{2x-1}{5x-2}\right)$$

$$= \frac{2\left(\frac{2x-1}{5x-2}\right) - 1}{5\left(\frac{2x-1}{5x-2}\right) - 2}$$

$$= \frac{4x-2-5x+2}{10x-5-10x+4} = \frac{-x}{-1} = x$$

9. If
$$f(x) = \frac{x+3}{4x-5}$$
, $g(x) = \frac{3+5x}{4x-1}$, then verify that

$$(\mathbf{fog})(x) = x.$$

Solution:

$$f(x) = \frac{x+3}{4x-5}, g(x) = \frac{3+5x}{4x-1}$$

$$(fog)(x) = f(g(x))$$

$$= f\left(\frac{3+5x}{4x-1}\right)$$

$$= \frac{\frac{3+5x}{4x-1}+3}{4\left(\frac{3+5x}{4x-1}\right)-5}$$

$$= \frac{3+5x+12x-3}{12+20x-20x+5} = \frac{17x}{17} = x$$



Activities for Practice

1. If
$$f(x) = \frac{x+3}{x-2}$$
, $g(x) = \frac{2x+3}{x-1}$, verify whether $fog(x) = gof(x)$. (Textbook page no. 32)

- 2. $f(x) = 3x^2 4x + 2$, $x \in \{0, 1, 2, 3, 4\}$, then represent the function
- i. by arrow diagram
- ii. as set of ordered pairs
- iii. in tabular form
- iv. in graphical form (Textbook page no. 32)
- 3. If f(x) = 5x 2, x > 0, find $f^{-1}(x)$, $f^{-1}(7)$. For what value of x is f(x) = 0.

(Textbook page no. 32)



4. If
$$g(a) = \log\left(\frac{5+a}{5-a}\right)$$
 for $0 < a < 5$,
find $g\left(\frac{50 \text{ a}}{25+a^2}\right)$ by completing the following activity.

Solution:

$$g(a) = \log\left(\frac{5+a}{5-a}\right)$$

$$\therefore g\left(\frac{50 \text{ a}}{25+a^2}\right) = \log\left(\frac{5+\frac{50 \text{ a}}{25+a^2}}{5-\frac{50 \text{ a}}{25+a^2}}\right)$$

$$= \log\left(\frac{5(25+a^2)+50 \text{ a}}{5(25+a^2)-50 \text{ a}}\right)$$

$$= \log\left(\frac{25+a^2+\square}{25+a^2-\square}\right)$$

$$= \log \left(\frac{5+a}{5-a}\right)^{2}$$
$$= \boxed{\log \left(\frac{5+a}{5-a}\right)}$$

If f $(x, y) = 3x^2 - y$, then to evaluate 5. f(-1, f(2, 3)) complete the following activity.

Solution:

$$f(x, y) = 3x^2 - y$$

$$\therefore \qquad f(2,3) = 3 \quad \boxed{ } - \boxed{ }$$

$$f(-1, f(2, 3)) = 3 (-1)^{2} -$$

$$=$$

If $f: R \to R$ and $g: R \to R$ be defined as 6. f(x) = 3x - 7 and g(x) = 2 + x and $(f^{-1} \circ g^{-1}) x = 3$, then to find x, complete the following activity.

Solution:

$$f(x) = 3x - 7$$
, $g(x) = 2 + x$
 $(g \circ f)(x) = g(f(x)) = 2 + (3x - 7)$
 $=$

Let
$$(g \circ f)(x) = y$$

$$\therefore x = (g \circ f)^{-1}(y) = \frac{\square}{3}$$

But
$$(g \circ f)^{-1} = f^{-1} \circ g^{-1}$$

$$\therefore \qquad (f^{-1} \circ g^{-1})(x) = \boxed{}$$

Given
$$(f^{-1} \circ g^{-1})x = 3$$

One Mark Questions

Multiple Choice Questions

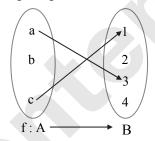
Let $A = \{1,2,3,4\}$ and $B = \{1,6,8,11,15\}$. Which the following are functions A to B?

i.
$$f(1) = 1$$
, $f(2) = 6$, $f(3) = 8$, $f(4) = 8$

ii.
$$f(1) = 1$$
, $f(2) = 6$, $f(3) = 15$

iii.
$$f(1) = 6$$
, $f(2) = 6$, $f(3) = 6$, $f(4) = 6$

2. The diagram given below shows that



- (A) f is a function from A to B
- f is a one-one function from A to B (B)
- (C) f is a bijection from A to B
- f is not a function. (D)
- 3. Let $A = \{1, 2, 3\}$ and

 $B = \{2, 3, 4\}$, then which of the following is a function from A to B?

(A)
$$\{(1, 2), (1, 3), (2, 3), (3, 3)\}$$

- (B) $\{(0,3),(2,4)\}$
- (C) $\{(1,3),(2,3),(3,3)\}$
- $\{(1, 2), (2, 3), (3, 4), (3, 2)\}$
- The function $f: R \to R$ defined by 4.

$$f(x) = 1$$
; if $x > 0$
= 0; if $x = 0$
= -1; if $x < 0$ is a

- (A) rational function
- modulus function (B)
- (C) signum function
- (D) sine function
- If f: R \rightarrow R is defined by $f(x) = x^2 3x + 2$, then the value of f[f(5)] is
 - (A) 111
- (B) 110
- (C) 109
- (D) 101
- The domain of the function $\frac{1}{(2x-3)(x+1)}$ is

 - (A) $R \{-1\}$ (B) $R \left\{\frac{3}{2}\right\}$
 - (C) $R \{-1, \frac{3}{2}\}$ (D) R

Std. XI Commerce:

Mathematics & Statistics Part - I



- If f(x) = 3x 5, then $f^{-1}(x)$ is 7.
- $\frac{x+5}{3}$
- (D) does not exist
- If $f(x) = \frac{3x+2}{4x-3}$ for $x \ne \frac{3}{4}$, then fof (x) is 8.
 - (A) 17x
- (C) 4x
- (D) x
- If $f(x) = x^2 + 5x + 7$, then the value of x for 9. which f(x) = f(x + 1) is
 - (A) 3
- (C) -3
- If $f(x) = x^2 6x + 9$, $0 \le x \le 4$, then f(3) =10.
- (B)
- (D) does not exist
- If $f(x) = x^2 + \frac{1}{x}$, $x \ne 0$, then the value of f(-1) is

- 12. If $f\left(x \frac{1}{x}\right) = x^3 \frac{1}{x^3}$, $x \ne 0$, then f(x) =
 - (A) $x \frac{1}{x}$ (B) $x^3 + 3x$ (C) $x^3 3$ (D) $x^3 3x$
- 13. If $f(x) = \frac{2^x + 2^{-x}}{2}$, then $f(x+y) \cdot f(x-y) =$
 - (A) $\frac{1}{2} [f(2x) + f(2y)]$
 - (B) $\frac{1}{4} [f(2x) + f(2y)]$
 - (C) $\frac{1}{2} [f(2x) f(2y)]$
 - (D) $\frac{1}{4} [f(x) f(2y)]$
- If f: R o R is defined by f (x) = $\frac{x}{x^2+1}$, find f(f(2)).
- (C) 29
- (D)
- 15. If $f(x) = \frac{3^x 3^{-x}}{3^x + 3^{-x}}$, then inverse of f is

 - (A) $\log_3(2-x)$ (B) $\frac{1}{2}\log_3(10x-1)$
 - (C) $\frac{1}{2}\log_3\left(\frac{1+x}{1-x}\right)$ (D) $\frac{1}{4}\log_3\frac{2x}{2-x}$

True or False

- If the function $f : A \rightarrow B$ is such that every 1. element in B is the image of some element in A, then f is said to be an onto function.
- 2. A function f defined by f(x) = k, for all $x \in R$, where k is a constant, is called an identify function.
- 3. If $f(x) = \frac{1}{x}$ is a function, then Range = R. (i.e. set of real numbers)
- If $f(x) = \begin{cases} 2x^2 3, & x > 1 \\ 3x + 8, & x \le 1 \end{cases}$, then f(1) = -1
- 5. If the function is not one-one or not onto, then its inverse does not exist.

Fill in the blanks

- If $f(l) = \frac{l^4}{4} \frac{3}{2}(l)^2 + \sqrt{2} l$, then $f(\sqrt{2}) = \underline{\hspace{1cm}}$
- If f(x) = 9x + 7, then $f^{-1}(x) =$ _____.
- If $f(x) = x^2 + 3$, then $fof(x) = ____.$ 3.
- If f(x) = 3x 7 and g(x) = 2 4x, then
- If $f(x) = 7^x + 1$ and f(m) = 2, then m = 3.



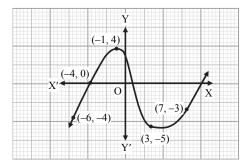
Additional Problems for Practice

Based on Exercise 2.1

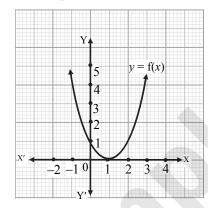
- Check if the following relations are functions. 1.
- i.
- ii. _n **,** O •p
- iii. 3 • **∞**6 **→**10 9•



- 2. Which of the following relations are functions? Justify your answer.
- i. $\{(2, 1), (3, 1), (5, 2)\}$
- ii. $\{(2,3),(3,2),(2,5),(5,2)\}$
- +3. Evaluate $f(x) = 2x^2 3x + 4$ at x = 7 and x = -2t.
- 4. If f(x) = (x + 5) (3x 1), then find f(1), f(-2).
- +5. Using the graph of y = g(x), find g(-4) and g(3).



+6. From the graph below find x for which f(x) = 4



- +7. If $f(x) = 3x^2 x$ and f(m) = 4, then find m.
- 8. Find x, if f(x) = 0 where
- $i. \qquad f(x) = \frac{4x 3}{7}$
- ii. $f(x) = 3x^2 11x 4$
- 9. Find the set of values of x for which f(x) = g(x), where $f(x) = 2x^2 1$ and g(x) = 1 3x.
- +10. From the equation 4x + 7y = 1 express
- i. y as a function of x
- ii. x as a function of y
- 11. i. If $f(x) = \frac{x^3 + 1}{x^2 + 1}$, find f(-3), f(-1).
 - ii. If f(x) = (x 1)(2x + 1), find f(1), f(2), f(-3).

- +12. If $f(x) = x^2 + 2$ and g(x) = 5x 8, then find
- i. (f+g)(1)
- ii. (f-g)(-2)
- iii. (f.g) (3m)
- iv. $\frac{f}{g}(0)$
- +13. If $f(x) = \frac{2}{x+5}$ and $g(x) = x^2 1$, then find
- i. (fog)(x)
- ii. (gof) (3)
- +14. If $f(x) = x^2$, g(x) = x + 5, and $h(x) = \frac{1}{x}$, $x \neq 0$, find (gofoh) (x).
- +15. i. If f is one-one onto function with f(x) = 9 5x, find $f^{-1}(-1)$.
 - ii. Determine whether the function $f(x) = \frac{2x+1}{x-3}$ has inverse, if it exists find it.
- +16. Verify that $f(x) = \frac{x-5}{8}$ and g(x) = 8x + 5 are inverse functions of each other.

Based on Miscellaneous Exercise – 2

- 1. Which of the following relations are functions? If it is a function, determine its domain and range.
- i. $\{(1, 2), (2, 3), (3, 4), (4, 5)\}$
- ii. $\{(1, 2), (1, 4), (2, 4), (3, 6)\}$
- 2. A function $f: R \to R$ defined by $f(x) = 5 + \frac{x}{6}$, $x \in R$. Show that f is one-one and onto. Hence find f^{-1} .
- 3. A function f is defined as follows: f(x) = 3x + 7, for $-3 \le x \le 1$. Find the values of f(-2), f(1), f(2), if they exist.
- 4. A function f is defined as follows: f(x) = 3 + x for -2 < x < 2. Find the value of x such that f(x) = 4.
- 5. If $f(x) = 2x^3 3x + 11$, find f(x + 1).
- 6. If f(x) = 2x + a and f(2) = 9, find a and f(3).
- 7. If $f(x) = ax^2 + bx + 5$ and f(1) = 12, f(2) = 21, find a and b.
- 8. If $f(x) = \frac{3x+1}{5x-3}$, $x \neq \frac{3}{5}$, then show that (fof)(x) = x.
- 9. If $f(x) = \frac{x+2}{3x-7}$ and $g(x) = \frac{2+7x}{3x-1}$, then show that (fog) (x) = x.



Answers

Activities for practice

1.
$$f(x) = \frac{x+3}{x-2}, g(x) = \frac{2x+3}{x-1}$$

$$fog(x) = f[g(x)]$$

$$= f\left(\frac{2x+3}{x-1}\right)$$

$$= \frac{\frac{2x+3}{x-1}+3}{\frac{2x+3}{x-1}-2}$$

$$= \frac{2x+3+3x-3}{2x+3-2x+2}$$

$$= \frac{5x}{5}$$

$$= x \qquad ...(i)$$

$$gof(x) = g[f(x)]$$

$$= g\left(\frac{x+3}{x-2}\right)$$

$$= \frac{2\left(\frac{x+3}{x-2}\right)+3}{\frac{x+3}{x-2}-1}$$

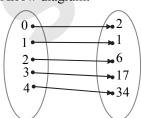
$$= \frac{2x+6+3x-6}{x+3-x+2}$$

From (i) and (ii), we get fog(x) = gof(x)

2. $f(x) = 3x^{2} - 4x + 2$ $f(0) = 3(0)^{2} - 4(0) + 2 = 2$ $f(1) = 3(1)^{2} - 4(1) + 2 = 3 - 4 + 2 = 1$ $f(2) = 3(2)^{2} - 4(2) + 2 = 12 - 8 + 2 = 6$ $f(3) = 3(3)^{2} - 4(3) + 2 = 27 - 12 + 2 = 17$ $f(4) = 3(4)^{2} - 4(4) + 2 = 48 - 16 + 2 = 34$

...(ii)

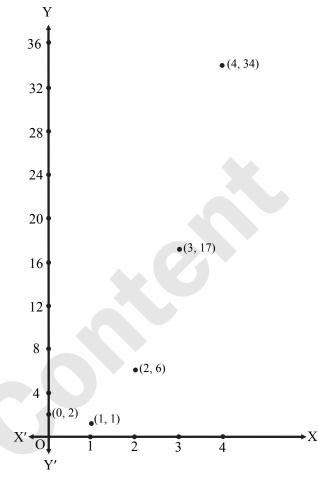
i. Arrow diagram:



- ii. Set of ordered pairs: = $\{(0,2), (1, 1), (2, 6), (3, 17), (4, 34)\}$
- iii. Tabular form:

x	0	1	2	3	4
y	2	1	6	17	34

iv. Graphical form:



- 3. f(x) = 5x 2, x > 0Let y = f(x) = 5x - 2
- $\therefore 5x = y + 2$
- $\therefore \qquad x = \frac{y+2}{5}$
- $\therefore f^{-1}(y) = \frac{y+2}{5}$

Replacing y by x, we get

$$f^{-1}(x) = \frac{x+2}{5}$$

$$f^{-1}(7) = \frac{7+2}{5} = \frac{9}{5}$$

$$f(x) = 0$$

$$\therefore 5x - 2 = 0$$

$$\therefore x = \frac{2}{5}$$

6.

- 4. i. 10 a ii. 10 a iii. 2 iv. g(a)
- 5. i. 4 ii. 3 iv. -6
 - i. 3x 5 ii. y + 5
 - iii. $\frac{x+5}{3}$ iv. 4

One Mark Questions

Multiple Choice Questions

- 1. (D)
- 2. 6.
- (D)
- 3. (C) 7. (B)
-)
- 4. (C) 8. (D)

- 5. (B) 9. (C)
- 6. (C) 10. (C)
- 7. (B) 11. (C)
 - C) 12. (B)

- 13. (A)
- 14. (D)
- 15. (C)

True or False

1. True

2. False

3. False

4. False

5. True

Fill in the blanks

1. 0

- $2. \frac{x-7}{9}$
- 3. $x^4 + 6x^2 + 12$
- 4. *e*

5. 0

Additional Problems for Practice

Based on Exercise 2.1

- 1. i. Not a function
- ii. It is a function
- iii. Not a function
- 2. i. It is a function
- ii. Not a function
- 3. f(7) = 81, $f(-2t) = 8t^2 + 6t + 4$
- 4. f(1) = 12, f(-2) = -21
- 5. g(-4) = 0, g(3) = -5
- 6. x = -1 and x = 3
- 7. $m = \frac{4}{3}$ or m = -1
- 8. i. $\frac{3}{4}$
 - ii. $x = 4 \text{ or } x = -\frac{1}{3}$
- 9. $\left\{-2, \frac{1}{2}\right\}$
- 10. i. $\frac{1-4}{7}$
- ii. $\frac{1-7y}{4}$
- 11. i. f(-3) = -2.6, f(-1) = 0
 - ii. f(1) = 0, f(2) = 5, f(-3) = 20
- 12. i. 0
 - ii. 24
 - iii. $135m^3 72m^2 + 30m 16$
 - iv. $-\frac{1}{4}$

- 13. i. $\frac{2}{x^2+4}$
- ii. $-\frac{15}{16}$
- 14. $\frac{1}{x^2} + 5$
- 15. i. 2
- ii. $f^{-1}(x) = \frac{3x+1}{x-2}$

Based on Miscellaneous Exercise - 2


- 1. i. It is a function
 - Domain = $\{1, 2, 3, 4\}$
 - Range = $\{2, 3, 4, 5\}$
 - ii. Not a function
- 2. $f^{-1}(x) = 6(x-5)$
- 3. f(-2) = 1, f(1) = 10, f(2) does not exist.
- 4.
- $5. \qquad 2x^3 + 6x^2 + 3x + 10$
- 6. a = 5, f(3) = 11
- 7. a = 1, b = 6



EXPLORE OUR RANGE FOR COMMERCE

1 SMART NOTES

For to the point exam oriented study



- Book Keeping & Accountancy
- Economics
- Organisation of Commerce & Management
- Secretarial Practice
- Mathematics & Statistics I &II
- English Yuvakbharati
- Hindi Yuvakbharati
- Marathi Yuvakbharati



2 SMART PPT

Attractive presentations to make concept learning more engaging & more interesting.





Ready-made test papers (chapter-wise tests, unit tests & prelim papers) in PDF format along with solutions





4 QUILL – THE PADHAI APP

To help you study on the move. The mobile appincludes PDF files of all the books for you to read.

Outstanding titles for additional practice of
Book Keeping & Accountancy

Detailed solutions of all textual problems & board problems from March 2014.



Practice yourself to perfection with this practice book that covers 227 additional sums

Target Publications Pvt. Ltd. Transforming lives through learning.

Address:

2nd floor, Aroto Industrial Premises CHS, Above Surya Eye Hospital, 63-A, P. K. Road, Mulund (W), Mumbai 400 080

Tel: 88799 39712 / 13 / 14 / 15

Website: www.targetpublications.org Email: mail@targetpublications.org



Visit Our Website